Capital Markets Snapshot

Performance as of 5/23/14

Total Return Performance

MSCI ACWI IMI			1-Week	MTD	QTD	YTD	1-Year
S&P 500 Nasdaq Composite 2.3% 1.9% -0.1% 0.7% 22.5% Russell 3000 1.3% 1.0% 1.1% 3.1% 18.0% Russell 1000 1.3% 1.1% 1.6% 3.7% 18.1% Russell 1000 1.3% 1.1% 1.6% 3.7% 18.1% Russell 1000 Value 1.0% 0.4% 1.4% 4.4% 17.2% Russell 1000 Growth 1.6% 1.8% 1.8% 2.9% 19.1% Russell 2000 2.1% 0.0% -3.8% -2.8% 15.9% Russell 2000 Value 1.7% -0.2% -2.8% -1.1% 15.6% Russell 2000 Growth 2.6% 0.3% -4.9% -4.4% 16.3% MSCI ACWI ex US 0.6% 1.6% 2.9% 3.4% 12.3% MSCI EAFE (UsD) 0.4% 0.6% 2.1% 2.8% 14.8% MSCI EAFE (Local) 0.8% 1.4% 2.2% 2.0% 9.9% MSCI EAFE Small 1.3% -0.6% 1.4% 1.9% 19.8% MSCI Emerging (USD) 1.1% 4.9% 5.3% 4.8% 4.1% MSCI Emerging (Local) 0.9% 3.9% 3.7% 3.1% 6.2% Currency Impact 0.2% 1.1% 1.6% 1.7% -2.2% Barclays Treasury -0.0% Barclays Infl Linked 0.1% 1.7% -2.2% Barclays Aggregate 0.0% 0.6% 1.2% 2.6% 0.2% Barclays Aggregate 0.0% 0.8% 1.6% 3.5% 1.7% -2.2% Barclays Global Agg ex USD -0.5% -0.2% 1.2% 4.0% 6.8% Barclays Global Agg ex USD -0.5% -0.2% 1.2% 4.0% 6.8% Barclays Global EMD - Hard 0.2% 1.4% 2.6% 5.4% 2.9% 3.4% 2.5% Barclays Global EMD - Hard 0.2% 1.4% 2.6% 5.4% 2.9% 3.1% Alerian MLP 0.5% 2.7% 7.1% 9.1% 12.1% Alerian MLP 0.5% 2.7% 7.1% 9.1% 12.1% Commodities (DJ-UBS) 0.4% -1.5% 0.9% 7.9% 2.4%		MSCI ACWI IMI	1.0%	1.2%	1.8%	3.2%	14.8%
Nasdaq Composite 2.3% 1.9% -0.1% 0.7% 22.5% Russell 3000 1.3% 1.0% 1.1% 3.1% 18.0% Russell 1000 1.3% 1.1% 1.6% 3.7% 18.1% Russell 1000 Value 1.0% 0.4% 1.4% 4.4% 17.2% Russell 1000 Growth 1.6% 1.8% 1.8% 2.9% 19.1% Russell 2000 2.1% 0.0% -3.8% -2.8% 15.9% Russell 2000 Value 1.7% -0.2% -2.8% -1.1% 15.6% Russell 2000 Growth 2.6% 0.3% -4.9% -4.4% 16.3% MSCI EAFE (USD) 0.4% 0.6% 2.1% 2.8% 14.8% MSCI EAFE (USD) 0.4% 0.6% 2.1% 2.8% 14.8% MSCI EAFE (Local) 0.8% 1.4% 2.2% 2.0% 9.9% Currency Impact -0.4% -0.8% -0.2% 0.8% 4.9% MSCI EAFE Small 1.3% -0.6% -1.4% 1.9% 19.8% MSCI Emerging (USD) 1.1% 4.9% 5.3% 4.8% 4.1% MSCI Emerging (USD) 1.1% 4.9% 5.3% 4.8% 4.1% 6.2% Currency Impact 0.2% 1.1% 1.6% 1.77% -2.2% Barclays Infl Linked 0.1% 1.7% 3.1% 5.4% -0.16% Barclays Aggregate 0.0% 0.6% 1.2% 2.0% 3.5% 1.7% Barclays High Yield 0.0% 0.6% 1.2% 4.3% 6.7% Barclays Global EMD - Hard 0.2% 1.4% 2.6% 5.4% 2.9% Barclays Global Agg exUSD -0.5% -0.2% 1.2% 4.0% 6.8% Barclays Global EMD - Hard 0.2% 1.4% 2.6% 5.4% 2.9% Barclays Global EMD - Hard 0.2% 1.4% 2.6% 5.4% 2.9% Barclays Global EMD - Hard 0.2% 1.4% 2.6% 5.4% 2.9% Barclays Global EMD - Hard 0.2% 1.4% 2.6% 5.4% 2.9% Barclays Global EMD - Local 0.4% 2.3% 4.0% 5.7% 1.1% 1.1% 1.1% 1.1% 1.1% 1.1% 1.1% 1		Dow Jones Industrial	0.8%	0.5%	1.3%	1.2%	11.2%
Russell 3000 1.3% 1.0% 1.1% 3.1% 18.0% Russell 1000 1.3% 1.1% 1.6% 3.7% 18.1% Russell 1000 Value 1.0% 0.4% 1.4% 4.4% 17.2% Russell 1000 Growth 1.6% 1.8% 1.8% 2.9% 19.1% Russell 2000 2.1% 0.0% -3.8% -2.8% 15.9% Russell 2000 Value 1.7% -0.2% -2.8% -1.1% 15.6% Russell 2000 Growth 2.6% 0.3% -4.9% -4.4% 16.3% MSCI ACWI ex US 0.6% 1.6% 2.9% 3.4% 12.3% MSCI EAFE (USD) 0.4% 0.6% 2.1% 2.8% 14.8% MSCI EAFE (USD) 0.4% 0.6% 2.1% 2.8% 14.8% MSCI EAFE (Local) 0.8% 1.4% 2.2% 2.0% 9.9% MSCI EAFE Small 1.3% -0.6% -1.4% 1.9% 19.8% MSCI EAFE Small 1.3% -0.6% -1.4% 1.9% 19.8% MSCI Emerging (USD) 1.1% 4.9% 5.3% 4.8% 4.1% MSCI Emerging (Local) 0.9% 3.9% 3.7% 3.1% 6.2% Currency Impact 0.2% 1.1% 1.6% 1.7% -2.2% Barclays Infl Linked 0.1% 1.7% 3.1% 5.4% -1.6% Barclays Aggregate 0.0% 0.6% 1.2% 2.6% 0.2% Barclays High Yield 0.0% 0.6% 1.2% 2.0% 5.0% 3.1% Barclays Global Agg exUSD -0.5% -0.2% 1.2% 4.3% 6.7% Barclays Global Agg exUSD -0.5% -0.2% 1.2% 4.0% 6.8% Barclays Global EMD - Hard 0.2% 1.4% 2.6% 5.4% 2.9% Barclays Global EMD - Hard 0.2% 1.4% 2.6% 5.4% 2.9% Barclays Global EMD - Local 0.4% 2.3% 4.0% 5.7% 1.1% Alerian MLP 0.5% 2.7% 7.1% 9.1% 12.1% Gold -0.1% 0.1% 0.7% 7.2% -7.1% 0il 2.9% 5.2% 3.3% 6.6% 11.7% 1.7% 1.5% 0.9% 7.9% 2.4%		S&P 500	1.2%	1.1%	1.8%	3.7%	17.6%
Russell 1000		Nasdaq Composite	2.3%	1.9%	-0.1%	0.7%	22.5%
Russell 1000 Value Russell 1000 Growth 1.6% 1.8% 1.8% 2.9% 19.1% Russell 2000 2.1% 0.0% -3.8% -2.8% 15.9% Russell 2000 Value Russell 2000 Growth 2.6% 0.3% -4.9% -4.4% 16.3% MSCI ACWI ex US 0.6% 1.6% 2.9% 3.4% 12.3% MSCI EAFE (USD) 0.4% 0.6% 2.1% 2.8% 14.8% 18.8% 18.8% 19.9% MSCI EAFE (USD) 0.4% 0.6% 1.4% 2.2% 2.0% 9.9% MSCI EAFE (USD) 1.1% 4.9% 5.3% 4.8% 4.9% MSCI EAFE Small 1.3% -0.6% -1.4% 1.9% 19.8% MSCI Emerging (USD) 1.1% 4.9% 5.3% 4.8% 4.1% MSCI Emerging (Local) 0.9% 3.9% 3.7% 3.1% 6.2% Currency Impact 0.2% 1.1% 1.6% 1.7% -2.2% Barclays Treasury -0.0% 0.6% 1.2% 2.6% 0.2% Barclays Infl Linked 0.1% 1.7% 3.1% 5.4% -1.6% Barclays Aggregate 0.0% 0.8% 1.6% 3.5% 1.7% Barclays High Yield 0.0% 0.6% 1.2% 0.8% 2.0% 5.0% 3.1% Barclays Global Agg exUSD -0.5% 0.2% Barclays Global Agg exUSD -0.5% -0.2% 1.2% 1.2% 4.0% 6.8% Barclays Global EMD - Hard 0.2% 1.4% 2.6% 5.4% 2.9% Barclays Global EMD - Local 0.4% 2.3% 4.0% 5.7% 1.1% Alerian MLP 0.5% 2.7% 7.1% 0il 2.9% 5.2% 3.3% 6.6% 11.7% -2.4%	j≟	Russell 3000	1.3%	1.0%	1.1%	3.1%	18.0%
Russell 1000 Value Russell 1000 Growth 1.6% 1.8% 1.8% 2.9% 19.1% Russell 2000 2.1% 0.0% -3.8% -2.8% 15.9% Russell 2000 Value Russell 2000 Growth 2.6% 0.3% -4.9% -4.4% 16.3% MSCI ACWI ex US 0.6% 1.6% 2.9% 3.4% 12.3% MSCI EAFE (USD) 0.4% 0.6% 2.1% 2.8% 14.8% 18.8% 18.8% 19.9% MSCI EAFE (USD) 0.4% 0.6% 1.4% 2.2% 2.0% 9.9% MSCI EAFE (USD) 1.1% 4.9% 5.3% 4.8% 4.9% MSCI EAFE Small 1.3% -0.6% -1.4% 1.9% 19.8% MSCI Emerging (USD) 1.1% 4.9% 5.3% 4.8% 4.1% MSCI Emerging (Local) 0.9% 3.9% 3.7% 3.1% 6.2% Currency Impact 0.2% 1.1% 1.6% 1.7% -2.2% Barclays Treasury -0.0% 0.6% 1.2% 2.6% 0.2% Barclays Infl Linked 0.1% 1.7% 3.1% 5.4% -1.6% Barclays Aggregate 0.0% 0.8% 1.6% 3.5% 1.7% Barclays High Yield 0.0% 0.6% 1.2% 0.8% 2.0% 5.0% 3.1% Barclays Global Agg exUSD -0.5% 0.2% Barclays Global Agg exUSD -0.5% -0.2% 1.2% 1.2% 4.0% 6.8% Barclays Global EMD - Hard 0.2% 1.4% 2.6% 5.4% 2.9% Barclays Global EMD - Local 0.4% 2.3% 4.0% 5.7% 1.1% Alerian MLP 0.5% 2.7% 7.1% 0il 2.9% 5.2% 3.3% 6.6% 11.7% -2.4%	Equ	Russell 1000	1.3%	1.1%	1.6%	3.7%	18.1%
Russell 2000 Value Russell 2000 Growth 2.6% 0.3% -4.9% -4.4% 16.3% MSCI ACWI ex US 0.6% 1.6% 2.9% 3.4% 12.3% MSCI EAFE (USD) 0.4% 0.6% 2.1% 2.8% 14.8% MSCI EAFE (Local) 0.8% 1.4% 2.2% 2.0% 9.9% MSCI EAFE Small 1.3% -0.6% 1.4% 1.9% 19.8% MSCI EAFE Small 1.3% -0.6% 1.4% 1.9% 19.8% MSCI EAFE Small 1.3% -0.6% 1.4% 1.9% 19.8% MSCI EBREGING (USD) 1.1% 4.9% 5.3% 4.8% 4.1% MSCI Emerging (USD) 1.1% 4.9% 5.3% 4.8% 4.1% MSCI Emerging (Local) 0.9% 3.9% 3.7% 3.1% 6.2% Currency Impact 0.2% 1.1% 1.6% 1.7% -2.2% Barclays Treasury -0.0% 0.6% 1.2% 2.6% 0.2% Barclays Infl Linked 0.1% 1.7% 3.1% 5.4% -1.6% Barclays Aggregate 0.0% 0.8% 1.6% 3.5% 1.7% Barclays High Yield 0.0% 0.6% 1.2% 4.3% 6.7% Barclays MBS 0.2% 0.9% 1.8% 3.4% 2.5% Barclays Global Agg exUSD -0.5% -0.2% 1.4% 2.6% 5.4% 2.9% Barclays Global EMD - Hard 0.2% 1.4% 2.6% 5.4% 2.9% Barclays Global EMD - Local 0.4% 2.3% 4.0% 5.7% 1.1% Gold -0.1% 0.1% 0.7% 7.2% -7.1% 0il Commodities (DJ-UBS) 0.4% -1.5% 0.9% 7.9% 2.4%		Russell 1000 Value	1.0%	0.4%	1.4%	4.4%	17.2%
Russell 2000 Value Russell 2000 Growth 2.6% 0.3% -4.9% -4.4% 16.3% MSCI ACWI ex US 0.6% 1.6% 2.9% 3.4% 12.3% MSCI EAFE (USD) 0.4% 0.6% 2.1% 2.8% 14.8% MSCI EAFE (Local) 0.8% 1.4% 2.2% 2.0% 9.9% MSCI EAFE Small 1.3% -0.6% 1.4% 1.9% 19.8% MSCI EAFE Small 1.3% -0.6% 1.4% 1.9% 19.8% MSCI EAFE Small 1.3% -0.6% 1.4% 1.9% 19.8% MSCI EBREGING (USD) 1.1% 4.9% 5.3% 4.8% 4.1% MSCI Emerging (USD) 1.1% 4.9% 5.3% 4.8% 4.1% MSCI Emerging (Local) 0.9% 3.9% 3.7% 3.1% 6.2% Currency Impact 0.2% 1.1% 1.6% 1.7% -2.2% Barclays Treasury -0.0% 0.6% 1.2% 2.6% 0.2% Barclays Infl Linked 0.1% 1.7% 3.1% 5.4% -1.6% Barclays Aggregate 0.0% 0.8% 1.6% 3.5% 1.7% Barclays High Yield 0.0% 0.6% 1.2% 4.3% 6.7% Barclays MBS 0.2% 0.9% 1.8% 3.4% 2.5% Barclays Global Agg exUSD -0.5% -0.2% 1.4% 2.6% 5.4% 2.9% Barclays Global EMD - Hard 0.2% 1.4% 2.6% 5.4% 2.9% Barclays Global EMD - Local 0.4% 2.3% 4.0% 5.7% 1.1% Gold -0.1% 0.1% 0.7% 7.2% -7.1% 0il Commodities (DJ-UBS) 0.4% -1.5% 0.9% 7.9% 2.4%	me	Russell 1000 Growth	1.6%	1.8%	1.8%	2.9%	19.1%
Russell 2000 Growth Property of the property	۵	Russell 2000	2.1%	0.0%	-3.8%	-2.8%	15.9%
MSCI ACWI ex US		Russell 2000 Value	1.7%	-0.2%	-2.8%	-1.1%	15.6%
MSCI EAFE (USD) 0.4% 0.6% 2.1% 2.8% 14.8% MSCI EAFE (Local) 0.8% 1.4% 2.2% 2.0% 9.9% Currency Impact -0.4% -0.8% -0.2% 0.8% 4.9% MSCI EAFE Small 1.3% -0.6% -1.4% 1.9% 19.8% MSCI Emerging (USD) 1.1% 4.9% 5.3% 4.8% 4.1% MSCI Emerging (Local) 0.9% 3.9% 3.7% 3.1% 6.2% Currency Impact 0.2% 1.1% 1.6% 1.7% -2.2% Barclays Treasury -0.0% 0.6% 1.2% 2.6% 0.2% Barclays Long Treasury -0.7% 1.5% 3.5% 10.8% -0.1% Barclays Infl Linked 0.1% 1.7% 3.1% 5.4% -1.6% Barclays Aggregate 0.0% 0.8% 1.6% 3.5% 1.7% Barclays High Yield 0.0% 0.6% 1.2% 2.0% 5.0% 3.1% 6.7% Barclays Global Agg exUSD -0.5% -0.2% 1.2% 4.3% 6.7% Barclays Global EMD - Hard 0.2% 1.4% 2.6% 5.4% 2.9% Barclays Global EMD - Local 0.4% 2.3% 4.0% 5.7% 1.1% Alerian MLP 0.5% 2.7% 7.1% 9.1% 12.1% Gold -0.1% 0.1% 0.7% 7.2% -7.1% Oil 2.9% 5.2% 3.3% 6.6% 11.7% Commodities (DJ-UBS) 0.4% -1.5% 0.9% 7.9% 2.4%		Russell 2000 Growth	2.6%	0.3%	-4.9%	-4.4%	16.3%
MSCI EAFE (Local) 0.8% 1.4% 2.2% 2.0% 9.9%		MSCI ACWI ex US	0.6%	1.6%	2.9%	3.4%	12.3%
Currency Impact -0.4% -0.8% -0.2% -0.8% -0.9% -0.9% -0.6% -1.4% -0.9% -0.8% -0.1% -0.8% -0.1% -0.2% -0.2% -0.2% -0.2% -0.2% -0.2% -0.2% -0.2% -0.2% -0.2% -0.2% -0.2% -0.1% -0.1% -0.1% -0.1% -0.1% -0.1% -0.1% -0.1% -0.1% -0.1% -0.1% -0.1% -0.1% -0.2% -	₹	MSCI EAFE (USD)	0.4%	0.6%	2.1%	2.8%	14.8%
Currency Impact -0.4% -0.8% -0.2% -0.8% -0.9% -0.9% -0.6% -1.4% -0.9% -0.8% -0.1% -0.8% -0.1% -0.2% -0.2% -0.2% -0.2% -0.2% -0.2% -0.2% -0.2% -0.2% -0.2% -0.2% -0.2% -0.1% -0.1% -0.1% -0.1% -0.1% -0.1% -0.1% -0.1% -0.1% -0.1% -0.1% -0.1% -0.1% -0.2% -	igui	MSCI EAFE (Local)	0.8%	1.4%	2.2%	2.0%	9.9%
Currency Impact 0.2% 1.1% 1.6% 1.7% -2.2% Barclays Treasury -0.0% 0.6% 1.2% 2.6% 0.2% Barclays Long Treasury -0.7% 1.5% 3.5% 10.8% -0.1% Barclays Infl Linked 0.1% 1.7% 3.1% 5.4% -1.6% Barclays Aggregate 0.0% 0.8% 1.6% 3.5% 1.7% Barclays Corporates -0.1% 0.8% 2.0% 5.0% 3.1% Barclays High Yield 0.0% 0.6% 1.2% 4.3% 6.7% Barclays MBS 0.2% 0.9% 1.8% 3.4% 2.5% Barclays Global Agg exUSD -0.5% -0.2% 1.2% 4.0% 6.8% Barclays Global EMD - Hard 0.2% 1.4% 2.6% 5.4% 2.9% Barclays Global EMD - Local 0.4% 2.3% 4.0% 5.7% 1.1% Alerian MLP 0.5% 2.7% 7.1% 9.1% 12.1% Gold -0.1% 0.1% 0.7% 7.2% -7.1% Oil 2.9% 5.2% 3.3% 6.6% 11.7% Commodities (DJ-UBS) 0.4% -1.5% 0.9% 7.9% 2.4%	Ja I	Currency Impact	-0.4%	-0.8%	-0.2%	0.8%	4.9%
Currency Impact 0.2% 1.1% 1.6% 1.7% -2.2% Barclays Treasury -0.0% 0.6% 1.2% 2.6% 0.2% Barclays Long Treasury -0.7% 1.5% 3.5% 10.8% -0.1% Barclays Infl Linked 0.1% 1.7% 3.1% 5.4% -1.6% Barclays Aggregate 0.0% 0.8% 1.6% 3.5% 1.7% Barclays Corporates -0.1% 0.8% 2.0% 5.0% 3.1% Barclays High Yield 0.0% 0.6% 1.2% 4.3% 6.7% Barclays MBS 0.2% 0.9% 1.8% 3.4% 2.5% Barclays Global Agg exUSD -0.5% -0.2% 1.2% 4.0% 6.8% Barclays Global EMD - Hard 0.2% 1.4% 2.6% 5.4% 2.9% Barclays Global EMD - Local 0.4% 2.3% 4.0% 5.7% 1.1% Alerian MLP 0.5% 2.7% 7.1% 9.1% 12.1% Gold -0.1% 0.1% 0.7% 7.2% -7.1% Oil 2.9% 5.2% 3.3% 6.6% 11.7% Commodities (DJ-UBS) 0.4% -1.5% 0.9% 7.9% 2.4%	atioi	MSCI EAFE Small	1.3%	-0.6%	-1.4%	1.9%	19.8%
Currency Impact 0.2% 1.1% 1.6% 1.7% -2.2% Barclays Treasury -0.0% 0.6% 1.2% 2.6% 0.2% Barclays Long Treasury -0.7% 1.5% 3.5% 10.8% -0.1% Barclays Infl Linked 0.1% 1.7% 3.1% 5.4% -1.6% Barclays Aggregate 0.0% 0.8% 1.6% 3.5% 1.7% Barclays Corporates -0.1% 0.8% 2.0% 5.0% 3.1% Barclays High Yield 0.0% 0.6% 1.2% 4.3% 6.7% Barclays MBS 0.2% 0.9% 1.8% 3.4% 2.5% Barclays Global Agg exUSD -0.5% -0.2% 1.2% 4.0% 6.8% Barclays Global EMD - Hard 0.2% 1.4% 2.6% 5.4% 2.9% Barclays Global EMD - Local 0.4% 2.3% 4.0% 5.7% 1.1% Alerian MLP 0.5% 2.7% 7.1% 9.1% 12.1% Gold -0.1% 0.1% 0.7% 7.2% -7.1% Oil 2.9% 5.2% 3.3% 6.6% 11.7% Commodities (DJ-UBS) 0.4% -1.5% 0.9% 7.9% 2.4%	ern	MSCI Emerging (USD)	1.1%	4.9%	5.3%	4.8%	4.1%
Barclays Treasury -0.0% 0.6% 1.2% 2.6% 0.2% Barclays Long Treasury -0.7% 1.5% 3.5% 10.8% -0.1% Barclays Infl Linked 0.1% 1.7% 3.1% 5.4% -1.6% Barclays Aggregate 0.0% 0.8% 1.6% 3.5% 1.7% Barclays Corporates -0.1% 0.8% 2.0% 5.0% 3.1% 6.7% Barclays High Yield 0.0% 0.6% 1.2% 4.3% 6.7% Barclays MBS 0.2% 0.9% 1.8% 3.4% 2.5% Barclays Global Agg exUSD -0.5% -0.2% 1.2% 4.0% 6.8% Barclays Global EMD - Hard 0.2% 1.4% 2.6% 5.4% 2.9% Barclays Global EMD - Local 0.4% 2.3% 4.0% 5.7% 1.1% Alerian MLP 0.5% 2.7% 7.1% 9.1% 12.1% Gold -0.1% 0.1% 0.7% 7.2% -7.1% Oil 0.1% 0.7% 7.2% -7.1% Commodities (DJ-UBS) 0.4% -1.5% 0.9% 7.9% 2.4%	<u>r</u>	MSCI Emerging (Local)	0.9%	3.9%	3.7%	3.1%	6.2%
Barclays Long Treasury Barclays Infl Linked Barclays Aggregate Barclays Corporates Barclays High Yield Barclays Global EMD - Hard Alerian MLP Gold Oil Commodities (DJ-UBS) Barclays Long Treasury -0.7% 1.5% 3.5% 10.8% -0.1% 0.8% 3.5% 1.7% 3.1% 5.4% -1.6% 3.5% 1.7% 3.5% 1.7% 3.5% 1.7% 3.5% 1.7% 3.5% 3.5% 1.7% 3.5% 3.5% 1.7% 3.5% 3.5% 1.7% 3.5% 3.5% 1.7% 3.5% 3.5% 1.7% 3.5% 3.5% 1.7% 3.5% 3.5% 1.7% 3.5% 3.5% 1.6% 3.5% 1.7% 3.5% 3.5% 1.6% 3.5% 1.7% 5.0% 3.1% 6.6% 3.5% 3.1% 6.6% 3.5% 3.1% 6.6% 3.5% 3.1% 6.6% 3.5% 3.1% 6.6% 3.5% 3.1% 6.6% 3.5% 3.1% 6.6% 11.7% 6.01 Commodities (DJ-UBS) 0.4% -1.5% 0.9% 7.9% 2.4%		Currency Impact	0.2%	1.1%	1.6%	1.7%	-2.2%
Barclays Infl Linked 0.1% 1.7% 3.1% 5.4% -1.6% Barclays Aggregate 0.0% 0.8% 1.6% 3.5% 1.7% Barclays Corporates -0.1% 0.8% 2.0% 5.0% 3.1% Barclays High Yield 0.0% 0.6% 1.2% 4.3% 6.7% Barclays MBS 0.2% 0.9% 1.8% 3.4% 2.5% Barclays Global Agg exUSD -0.5% -0.2% 1.2% 4.0% 6.8% Barclays Global EMD - Hard 0.2% 1.4% 2.6% 5.4% 2.9% Barclays Global EMD - Local 0.4% 2.3% 4.0% 5.7% 1.1% Alerian MLP 0.5% 2.7% 7.1% 9.1% 12.1% Gold -0.1% 0.1% 0.7% 7.2% -7.1% Oil 2.9% 5.2% 3.3% 6.6% 11.7% Commodities (DJ-UBS) 0.4% -1.5% 0.9% 7.9% 2.4%		Barclays Treasury	-0.0%	0.6%	1.2%	2.6%	0.2%
Barclays Aggregate 0.0% 0.8% 1.6% 3.5% 1.7% Barclays Corporates -0.1% 0.8% 2.0% 5.0% 3.1% Barclays High Yield 0.0% 0.6% 1.2% 4.3% 6.7% Barclays MBS 0.2% 0.9% 1.8% 3.4% 2.5% Barclays Global Agg exUSD -0.5% -0.2% 1.2% 4.0% 6.8% Barclays Global EMD - Hard 0.2% 1.4% 2.6% 5.4% 2.9% Barclays Global EMD - Local 0.4% 2.3% 4.0% 5.7% 1.1% Alerian MLP 0.5% 2.7% 7.1% 9.1% 12.1% Gold -0.1% 0.1% 0.7% 7.2% -7.1% Oil 2.9% 5.2% 3.3% 6.6% 11.7% Commodities (DJ-UBS) 0.4% -1.5% 0.9% 7.9% 2.4%		Barclays Long Treasury	-0.7%	1.5%	3.5%	10.8%	-0.1%
Barclays MBS 0.2% 0.9% 1.8% 3.4% 2.5% Barclays Global Agg exUSD -0.5% -0.2% 1.2% 4.0% 6.8% Barclays Global EMD - Hard 0.2% 1.4% 2.6% 5.4% 2.9% Barclays Global EMD - Local 0.4% 2.3% 4.0% 5.7% 1.1% Alerian MLP 0.5% 2.7% 7.1% 9.1% 12.1% Gold -0.1% 0.1% 0.7% 7.2% -7.1% Oil 2.9% 5.2% 3.3% 6.6% 11.7% Commodities (DJ-UBS) 0.4% -1.5% 0.9% 7.9% 2.4%	ome	Barclays Infl Linked	0.1%	1.7%	3.1%	5.4%	-1.6%
Barclays MBS 0.2% 0.9% 1.8% 3.4% 2.5% Barclays Global Agg exUSD -0.5% -0.2% 1.2% 4.0% 6.8% Barclays Global EMD - Hard 0.2% 1.4% 2.6% 5.4% 2.9% Barclays Global EMD - Local 0.4% 2.3% 4.0% 5.7% 1.1% Alerian MLP 0.5% 2.7% 7.1% 9.1% 12.1% Gold -0.1% 0.1% 0.7% 7.2% -7.1% Oil 2.9% 5.2% 3.3% 6.6% 11.7% Commodities (DJ-UBS) 0.4% -1.5% 0.9% 7.9% 2.4%		Barclays Aggregate	0.0%	0.8%	1.6%	3.5%	1.7%
Barclays MBS 0.2% 0.9% 1.8% 3.4% 2.5% Barclays Global Agg exUSD -0.5% -0.2% 1.2% 4.0% 6.8% Barclays Global EMD - Hard 0.2% 1.4% 2.6% 5.4% 2.9% Barclays Global EMD - Local 0.4% 2.3% 4.0% 5.7% 1.1% Alerian MLP 0.5% 2.7% 7.1% 9.1% 12.1% Gold -0.1% 0.1% 0.7% 7.2% -7.1% Oil 2.9% 5.2% 3.3% 6.6% 11.7% Commodities (DJ-UBS) 0.4% -1.5% 0.9% 7.9% 2.4%	프	Barclays Corporates	-0.1%	0.8%	2.0%	5.0%	3.1%
Barclays MBS 0.2% 0.9% 1.8% 3.4% 2.5% Barclays Global Agg exUSD -0.5% -0.2% 1.2% 4.0% 6.8% Barclays Global EMD - Hard 0.2% 1.4% 2.6% 5.4% 2.9% Barclays Global EMD - Local 0.4% 2.3% 4.0% 5.7% 1.1% Alerian MLP 0.5% 2.7% 7.1% 9.1% 12.1% Gold -0.1% 0.1% 0.7% 7.2% -7.1% Oil 2.9% 5.2% 3.3% 6.6% 11.7% Commodities (DJ-UBS) 0.4% -1.5% 0.9% 7.9% 2.4%	ixec	Barclays High Yield	0.0%	0.6%	1.2%	4.3%	6.7%
Barclays Global EMD - Hard 0.2% 1.4% 2.6% 5.4% 2.9% Barclays Global EMD - Local 0.4% 2.3% 4.0% 5.7% 1.1% Alerian MLP 0.5% 2.7% 7.1% 9.1% 12.1% Gold -0.1% 0.1% 0.7% 7.2% -7.1% Oil 2.9% 5.2% 3.3% 6.6% 11.7% Commodities (DJ-UBS) 0.4% -1.5% 0.9% 7.9% 2.4%	ш	Barclays MBS	0.2%	0.9%	1.8%	3.4%	2.5%
Barclays Global EMD - Local 0.4% 2.3% 4.0% 5.7% 1.1% Alerian MLP 0.5% 2.7% 7.1% 9.1% 12.1% Gold -0.1% 0.1% 0.7% 7.2% -7.1% Oil 2.9% 5.2% 3.3% 6.6% 11.7% Commodities (DJ-UBS) 0.4% -1.5% 0.9% 7.9% 2.4%		Barclays Global Agg exUSD	-0.5%	-0.2%	1.2%	4.0%	6.8%
Alerian MLP 0.5% 2.7% 7.1% 9.1% 12.1% Gold -0.1% 0.1% 0.7% 7.2% -7.1% Oil 2.9% 5.2% 3.3% 6.6% 11.7% Commodities (DJ-UBS) 0.4% -1.5% 0.9% 7.9% 2.4%		Barclays Global EMD - Hard	0.2%	1.4%	2.6%	5.4%	2.9%
Gold -0.1% 0.1% 0.7% 7.2% -7.1% Oil 2.9% 5.2% 3.3% 6.6% 11.7% Commodities (DJ-UBS) 0.4% -1.5% 0.9% 7.9% 2.4%		Barclays Global EMD - Local	0.4%	2.3%	4.0%	5.7%	1.1%
Oil 2.9% 5.2% 3.3% 6.6% 11.7% Commodities (DJ-UBS) 0.4% -1.5% 0.9% 7.9% 2.4%	Other	Alerian MLP	0.5%	2.7%	7.1%	9.1%	12.1%
Commodities (DJ-UBS) 0.4% -1.5% 0.9% 7.9% 2.4%		Gold	-0.1%	0.1%	0.7%	7.2%	-7.1%
Commodities (DJ-UBS) 0.4% -1.5% 0.9% 7.9% 2.4%		Oil	2.9%	5.2%	3.3%	6.6%	11.7%
Dollar Index (DVV) 0.49/ 1.39/ 0.49/ 0.49/ 4.49/		Commodities (DJ-UBS)	0.4%	-1.5%	0.9%	7.9%	2.4%
Dullat Huex (DA1) 0.4% 1.2% 0.4% 0.4% -4.1%		Dollar Index (DXY)	0.4%	1.2%	0.4%	0.4%	-4.1%



Relative Performance to the MSCI AC World IMI Index - YTD

	Value		All Cap			Growth	
	Domestic	Int'l	Domestic	Int'l	Emerging	Domestic	Int'l
Large	1.2%	0.8%	0.5%	-0.1%	1.7%	-0.2%	-1.0%
All Cap	0.8%	0.8%	-0.0%	-0.2%	1.9%	-0.8%	-1.1%
Small	-4.2%	0.6%	-5.9%	-0.5%	3.8%	-7.6%	-1.6%

MSCI AC World IMI Index YTD Return = 3.2%

Domestic Relative Performance to the Russell 3000 - YTD

	Value	Core	Growth
Top 200	0.5%	0.3%	0.2%
Midcap	3.1%	0.9%	-1.0%
Small	-4.2%	-5.9%	-7.5%
Micro	-6.1%	-7.5%	-9.4%

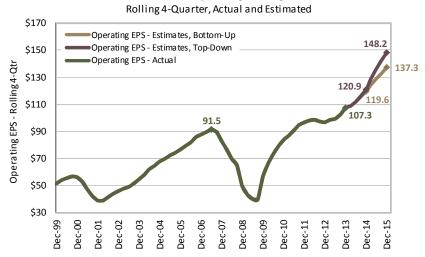
Russell 3000 YTD Return = 3.1%

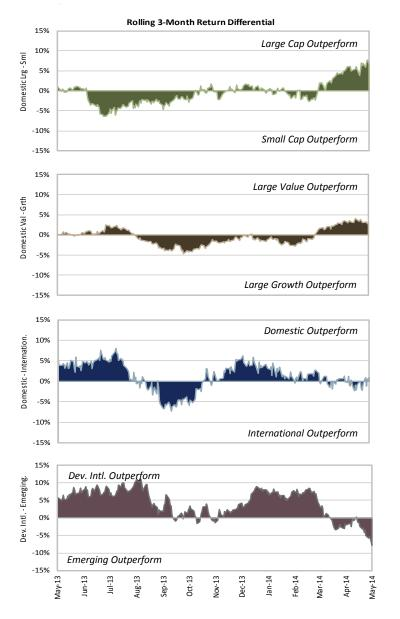
Capital Markets Snapshot Performance as of 5/23/14

Fundamental View

	P/E			EPS		Dividend		
	Trailing							
	12-Month	Trailing						
	Ex Neg.	12-Month	12-Month	10y Avg.	Trailing	12-Month	12-Month	
	EPS	All EPS	Forecast	All EPS	12-Month	Forecast	Trailing	10y Avg.
S&P 500 ¹	n/a	17.3	14.8	16.8	109.7	128.5	2.0%	1.7%
R1000 ²	18.7	19.5	16.4	17.7	54.2	64.6	1.9%	2.0%
R1000 Value ²	16.6	17.2	14.7	16.4	55.9	65.1	2.2%	2.5%
R1000 Growth ²	21.4	22.4	18.4	19.9	39.4	48.1	1.6%	1.4%
R2000 ²	21.7	33.9	18.2	33.1	33.2	61.7	1.3%	1.3%
R2000 Value ²	18.9	28.3	16.6	16.7	51.7	88.3	2.1%	2.0%
R2000 Growth ²	25.5	41.5	20.2	34.5	15.8	32.6	0.6%	0.6%
EAFE ³	16.3	16.5	14.6	15.7	117.6	132.4	3.0%	3.1%
EAFE Small ³	14.4	18.9	15.8	13.3	11.0	13.2	2.3%	14.9%
Emerging ³	11.5	12.9	11.3	18.7	80.7	92.4	2.6%	2.3%
Treasury "P/E"	n/a	39.5	n/a	32.5	n/a	n/a	2.5%	3.5%

S&P 500 Operating Earnings





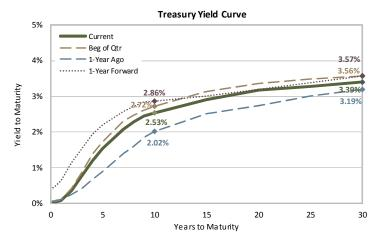
¹P/E and EPS are based on operating earnings. Data source is S&P.

²P/E and EPS are based on operating earnings. Data source is Russell and IBES forecasts.

³P/E and EPS are based on operating earnings. Data source is MSCI for current P/E, EPS and Dividend Yield; Bloomberg estimates for current ex-negative EPS P/E and both 12-month forecasts.

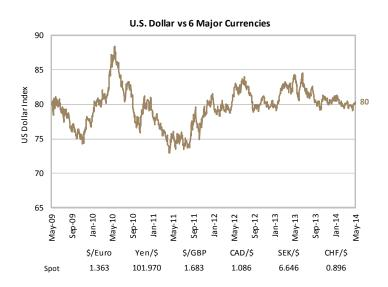
Capital Markets Snapshot

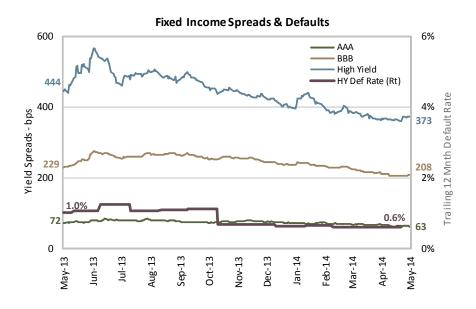
Performance as of 5/23/14



Implied Break-even Inflation Rates

	2-yr	5-yr	10-yr	20-yr	30-yr
Current	1.7%	2.0%	2.2%	2.3%	2.3%
Beg of Qtr	1.7%	1.9%	2.1%	2.2%	2.3%
1-Year Ago	1.4%	2.0%	2.3%	2.3%	2.4%
Real Yield	-1.3%	-0.5%	0.3%	0.9%	1.1%





Equity Volatility



