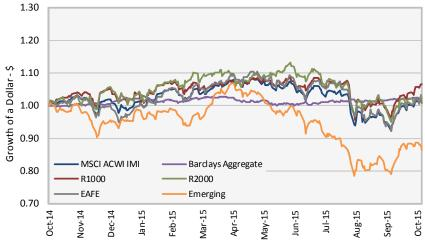
Capital Markets Snapshot Performance as of 10/30/15

Total Return Performance

		1-Week	MTD	QTD	YTD	1-Year
	MSCI ACWI IMI	-0.3%	7.6%	7.6%	0.3%	1.2%
	Dow Jones Industrial	0.1%	8.6%	8.6%	1.0%	5.2%
	S&P 500	0.2%	8.4%	8.4%	2.7%	6.4%
	Nasdaq Composite	0.5%	9.4%	9.4%	7.7%	12.0%
. <u>≥</u>	Russell 3000	0.2%	7.9%	7.9%	2.0%	5.8%
Equity	Russell 1000	0.3%	8.1%	8.1%	2.4%	6.1%
stic	Russell 1000 Value	-0.3%	7.5%	7.5%	-2.1%	1.7%
Domestic	Russell 1000 Growth	0.8%	8.6%	8.6%	6.9%	10.5%
å	Russell 2000	-0.3%	5.6%	5.6%	-2.5%	1.9%
	Russell 2000 Value	-1.0%	5.6%	5.6%	-5.0%	-1.5%
	Russell 2000 Growth	0.4%	5.7%	5.7%	-0.1%	5.2%
	MSCI ACWI ex US	-0.9%	7.4%	7.4%	-1.8%	-3.7%
₹	MSCI EAFE (USD)	-0.3%	7.8%	7.8%	2.1%	1.0%
nternational Equity	MSCI EAFE (Local)	-0.4%	7.9%	7.9%	6.9%	11.4%
Ja I	Currency Impact	0.1%	-0.1%	-0.1%	-4.8%	-10.4%
ation	MSCI EAFE Small	0.2%	6.0%	6.0%	8.8%	9.3%
erna	MSCI Emerging (USD)	-2.4%	7.1%	7.1%	-9.4%	-13.8%
Ī	MSCI Emerging (Local)	-1.8%	5.4%	5.4%	-2.1%	-2.0%
	Currency Impact	-0.5%	1.7%	1.7%	-7.3%	-11.8%
	Barclays Treasury	-0.3%	-0.4%	-0.4%	1.4%	2.2%
	Barclays Long Treasury	-0.6%	-0.5%	-0.5%	-0.4%	4.9%
	Barclays Infl Linked	-0.4%	0.3%	0.3%	-0.8%	-1.6%
me	Barclays Aggregate	-0.3%	0.0%	0.0%	1.1%	1.8%
-ixed Income	Barclays Corporates	-0.4%	0.4%	0.4%	0.3%	0.9%
ed I	Barclays High Yield	-0.1%	2.7%	2.7%	0.2%	-1.8%
Ě	Barclays MBS	-0.2%	0.1%	0.1%	1.7%	2.5%
	CS Leveraged Loan	0.0%	-0.1%	-0.1%	1.5%	1.0%
	Barclays Global Agg ex USD	0.2%	0.3%	0.3%	-4.5%	-7.8%
	Barclays Global EMD - Hard	0.0%	2.6%	2.6%	1.7%	-1.5%
	Barclays Global EMD - Local	-0.5%	3.9%	3.9%	-7.8%	-13.1%
	Alerian MLP	2.9%	9.7%	9.7%	-24.0%	-29.9%
	MSCI US REIT	-1.0%	5.8%	5.8%	1.3%	6.7%
Other	Gold	-1.9%	2.4%	2.4%	-3.6%	-4.7%
ō	Oil	6.7%	3.3%	3.3%	-12.5%	-42.6%
	Commodities (Bloomberg)	-0.0%	-0.4%	-0.4%	-16.2%	-25.9%
	Dollar Index (DXY)	-0.2%	0.6%	0.6%	7.4%	12.5%

Growth of a Dollar - One Year



Relative Performance to the MSCI AC World IMI Index - YTD

	Value		All Cap			Growth	
	Domestic	Int'l	Domestic	Int'l	Emerging	Domestic	Int'l
Large	-2.4%	-3.3%	2.1%	0.0%	-9.7%	6.6%	3.3%
All Cap	-2.6%	-2.5%	1.7%	0.7%	-9.1%	6.1%	3.9%
Small	-5.3%	2.7%	-2.8%	5.3%	-4.8%	-0.4%	7.8%

MSCI AC World IMI Index YTD Return = 0.3%

Domestic Relative Performance to the Russell 3000 - YTD

	Value	Core	Growth
Top 200	-4.1%	1.5%	7.1%
Midcap	-4.0%	-2.0%	-0.1%
Small	-7.0%	-4.6%	-2.1%
Micro	-6.9%	-5.7%	-4.4%

Russell 3000 YTD Return = 2.0%

Capital Markets Snapshot

Performance as of 10/30/15

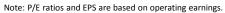
Fundamental View

	· andamental view							
	P/E				EPS		Dividend	
	Trailing							
	12-Month	Trailing						
	Ex Neg.	12-Month	12-Month	10y Med.	Trailing	12-Month	12-Month	
	EPS	All EPS	Forecast	All EPS	12-Month	Forecast	Trailing	10y Avg.
S&P 500 ¹	n/a	18.5	17.0	16.5	112.7	122.7	2.1%	2.1%
R1000 ²	19.2	20.4	17.5	17.4	59.9	65.7	1.9%	2.0%
R1000 Value ²	16.8	17.5	15.9	15.3	58.7	62.3	2.4%	2.5%
R1000 Growth ²	22.3	24.1	19.5	20.3	45.6	52.1	1.5%	1.5%
R2000 ²	21.6	32.7	17.7	25.8	53.8	65.6	1.4%	1.3%
R2000 Value ²	18.9	24.8	14.0	21.7	75.4	101.7	2.2%	2.0%
R2000 Growth ²	25.3	46.8	20.1	32.1	28.4	35.8	0.7%	0.6%
EAFE ³	15.8	16.4	15.6	15.8	100.6	113.4	3.2%	3.2%
EAFE Small ³	14.8	20.4	17.6	13.4	9.9	11.6	2.4%	4.1%
Emerging ³	11.3	11.7	12.2	19.0	71.0	69.5	3.4%	2.3%
Treasury "P/E"	n/a	46.7	n/a	33.9	n/a	n/a	2.1%	3.1%

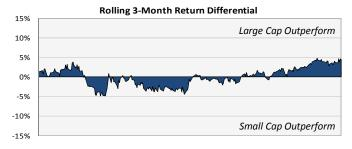
S&P 500 Operating Earnings

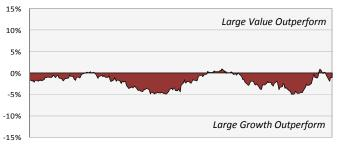
Rolling 4-Quarter, Actual and Estimated

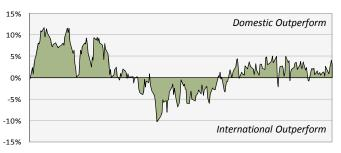


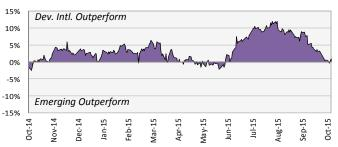


¹Data source is S&P.







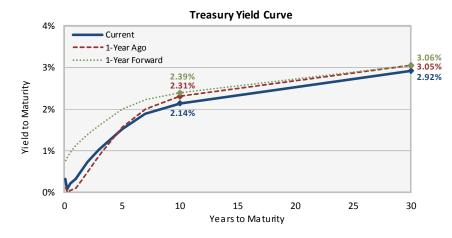


²Data source is Russell and IBES forecasts. Trailing 12-month EPS reported ex-negative earnings, consistent with IBES forecasts.

³ Data source is MSCI for trailing P/E, EPS and Dividend Yield; Bloomberg estimates for trailing ex-negative EPS P/E and both 12-month forecasts.

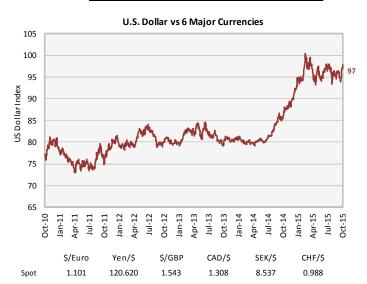
Capital Markets Snapshot

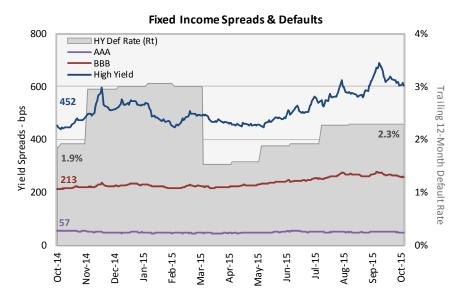
Performance as of 10/30/15



Implied Break-even Inflation Rates

	2-yr	5-yr	10-yr	30-yr	5y, 5y
Current	0.4%	1.2%	1.5%	1.8%	1.9%
Beg of Qtr	0.2%	1.1%	1.4%	1.6%	1.8%
1-Year Ago	0.9%	1.5%	1.9%	2.1%	2.3%
Real Yield	0.3%	0.3%	0.6%	1.2%	1.0%





Equity Volatility (VIX)

